





- Two adjustable oven racks easily removable

Model	Gas	Ovens	Burners	
VIOR6	LP/Propane	1	6	

## STANDARD FEATURES

- 30.000 BTU cast iron burner with individual pilot lights
  - Heavy duty 12" x12" removable cast iron grates
- Instant light flame adjustable control knobs
- Full Size Oven
  - -30,000 BTU oven burner
  - Cool to touch oven door handle
  - Two adjustable oven racks easily removable
  - Compression spring door system
  - Flame failure safety device
  - Adjustable thermostat: 250°F 550°F
  - VR6 hold full size sheet pans Construction
- - Heavy duty steel frame
  - Stainless Steel front -24.75" high backriser and shelf
  - Removable crumb tray under the top burners
  - 6" adjustable Stainlees steel legs or casters
  - -¾" NPT gas connection

Vionet Commercial Gas Range has powerful Planck 30,000 BTU cast iron burnners. burner has an individual pilot ligth - heavy duty 12" 12" removable cast iron grate and indidial instant light control knob. Ιt is constructed with a stainless steel front, 24.75" high backriser and shelf, 6" adjustable stainless steel casters and a 3/4" NPT gas connection.

The standar oven is powered witha 30,000 BTU Burner and comes with two easy to remove oven racks. It includes a porcelain oven liner for easy clean-ing and a compression spring door hinge system for durability. The oven thermostat adjust from 250° F - 550° F and is equipped with a flame failure safety device. Units are shipped for LP (propane) gas but are easily converted to natural gas with a conversion kit that isn't included.

Warranty: Vionet limited parts and labor warranty takes effect from 1 year after end user purchase.

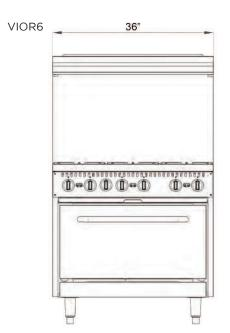


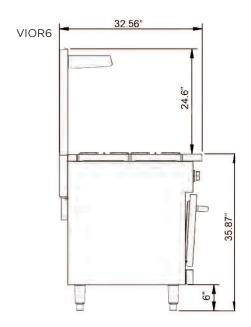


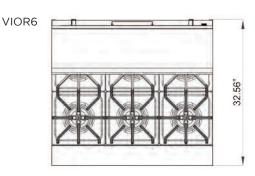


## **DETAILS AND DIMENSIONS**

- A convertible 3/4" NPT appliance pressure regulator is provided with this unit and set for: Natural Gas 4.0" W.C.
   Propane Gas 10.0" W.C.
- If using a commercial flec it must comply with ANZI Z 21.69
- All equipment is supplied for LP (Propane) Gas, natural conversion kit isn't included.
- Rear Gas Connections is 3/4" NPT
- Recommended incoming pressure:
  Natural Gas 4.5" W.C. with not more than a 1/2" W.C. pressure drop
  LP Gas 10.5" W.C. with not more than a 1/2" WC. pressure drop







Model	Burners	Dimensions		Dimensions		BTU's (per burner)	BTU's (per oven)	Total BTU's	Crated Weight (lbs)		
		W	D	Н	W	D	Н	(per barrier)	(per overi)	B103	(103)
VIOR6	6	36	32.56	35.9+24.6	20.8	25.8	13.7	30,000	30,000	210,000	455

As continued product improvement is a policy of Vionet, specifications are subject to change.